# **Foland**

# POST-SHOW REPORT

**10TH INTERNATIONAL TRANSPORT & LOGISTICS EXHIBITION** 

7-9 November 2023 EXPO XXI Warsaw Sprawdzo partner dla spedycji



### **EXHIBITORS**

**396** EXHIBITORS 45% of companies from abroad



exhibitors from 30 countries including:

Turkey Germany Finland

75%

of exhibitors are companies returning from previous editions



### **EXHIBITORS** in numbers



STATE-OWNED COMPANIES PARTICIPATED IN THE EXHIBITION ORLEN S.A. Zarząd Morskiego Portu Gdynia Zarząd Morskiego Portu Gdańsk Zarząd Morskich Portów Szczecin i Świnoujście PKP Cargo Connect

POLISH AND INTERNATIONAL PORTS:

Zarząd Morskiego Portu Gdynia Zarząd Morskiego Portu Gdańsk Zarząd Morskich Portów Szczecin i Świnoujście Port of Constanta Port of Koper Port of Hamburg Port of Kiel Port of Turku Port of Hanko Port of Hanko Port of HaminaKotka Port of Raahe



### **COCKTAIL PARTY DAY**

On the first day of the exhibition, cocktail parties were held at the stands of our exhibitors. This is a new format during our exhibition, where our guests can freely talk to each other.



### Relaxation of the atmosphere and breaking the ice



# PARTICIPANTS

This year we hosted as many as 10,850 participants, which means we managed to break the record.





Road, Rail, Maritime and Air Transport				75%	
Freight Forwarding			62	%	•
Logistics and Warehousing			53%		
Integrated Logistics Services		39%	6		
Intermodal, Multimodal Transport		37%			
Freight Exchanges Platforms, Cargo Markets		31%	_		
Transport Management, TMS, Fleet Management, Drivers' Time Monitoring	2	28%			
Telematics, IT Systems, Communication	2	6%			
Sea Ports, Container terminals, Airports	23	%			
Fuel Cards, Fuels and Related Services	219	%			
Logistics and Distribution Centres, Warehouses, Industrial Real Estate	19%	6			
Toll Collection Systems	16%				
Consulting, Training, Education	16%				
Customs, Tax, Financial, Insurance Services	16%				
Transportation Fleets, Car Washes, Parts and Supplies	15%				
Supply Chain Management, SCM	15%				
Warehouse Equipment and Management, WMS	12%				
Associations, Organizations, Institutions	9%				
0	0%	20%	40%	60%	80%

#### **FIELD OF INTEREST \***



# PARTICIPANTS

#### Sectors represented

### 67%

#### TRANSPORT & LOGISTICS SERVICES

CTRANSPORT, FREIGHT FORWARDING, LOGISTICS, WAREHOUSING, Ports, Terminals, Courier Services etc.)

### 10%

#### FLEET MANAGEMENT AND TELEMATICS PROVIDERS

(FUEL CARDS, TOLL COLLECTION, TRANSPORTATION FLEETS, Freight Exchange Platforms, GPS, Tachographs etc.)

#### OTHER SERVICES

(FINANCE, INSURANCE, CUSTOMS, TAXES, ADVISORY)



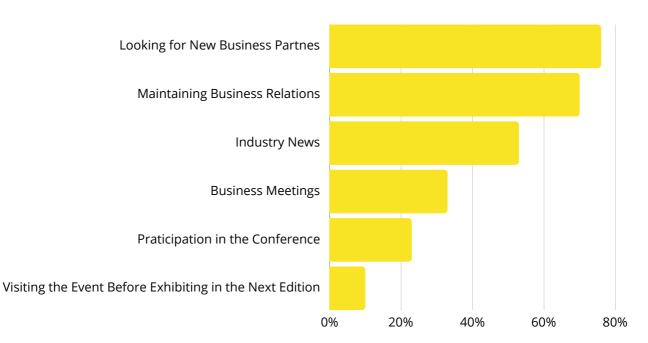
#### SHIPPER / CARGO OWNER

20%

(PRODUCER, RETAIL CHAIN, IMPORTER, EXPORTER, DISTRIBUTOR, TRADE, E-COMMERCE ETC.)



**PURPOSE OF VISIT\*** 



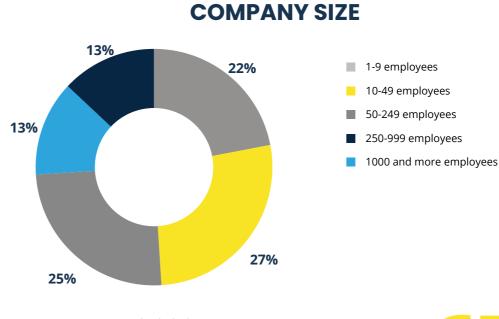
\*multiple choice question



# PARTICIPANTS

#### Our participants in numbers





#### \*multiple choice question

# 67

# countries represented by fair visitors, with most from

Austria Belarus Czech Republic Estonia Finland France Spain Netherlands Lithuania Germany and Romania Turkey Ukraine Great Britain Italy



### ACCOMPANYING EVENTS

8th edition of the competition dedicated to employers from the Transport - Forwarding -Logistics industry

#### **Organizers**

<u>pracujwlogistyce.pl</u> <u>translogistica.pl</u>



#### This year's winners

**Logwin Poland** in the category of large companies (employing over 500 employees)

**TVM Transport&Logistics** in the category of mediumsized companies (employing from 51 to 500 employees)

**PEKO Spedycja Międzynarodowa** in the category of small companies (employing up to 50 employees)




8TH EDITION

## CONFERENCE PROGRAMME



**TransLogistica** Poland







# **TransLogistica** Poland

11th edition BOOK A STAND

5-7 November 2024 EXPO XXI Warsaw info@translogistica.pl www.translogistica.pl

International Transport & Logistics Exhibition